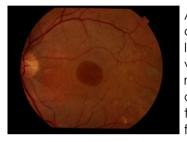
Macular Diseases

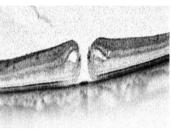
What is the Macula?

The macula is the part of the retina for fine detail such as reading or recognising faces. It contains delicate receptors called cones which also provide colour vision. **Distortion of vision** (straight lines appearing to look bent, check your eyes by observing a rectangular window frame one eye at a time) is a common symptom of macular disease.

Macular Hole



A hole can appear in the macula. This has a tendency to distort and reduce the vision. It is possible to close the hole to improve the vision by vitrectomy operation. This involves removing the jelly of the eye (vitrectomy) and inserting a gas bubble which remains in the eye for a few weeks. The gas bubble floats in the eye and pushes on the hole.



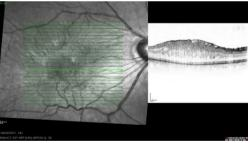
Please note that extreme posturing regimes (face down) can be avoided with modern macular hole surgery, and is rarely used by Mr Williamson.

- There is a chance the eye will develop a cataract in the next few years.
- The patient must not travel by aeroplane whilst the gas bubble is in the eye.
- 2-6 months may be required for the eye to recover its best vision after surgery.

Macular Pucker



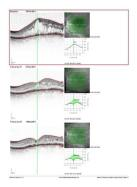
Sometimes a membrane appears that wrinkles the retina (macular pucker). This blurs your vision and causes distortion (bending or twisting of straight lines). It is possible to operate to try to remove the membrane. The operation involves removing



the jelly of the eye (vitrectomy) and surgically peeling the state of the retina. This operation is usually effective in reducing the distortion and improving the vision. A cataract often appears afterwards.

Anti VEGF Injections

These are currently being used to reverse swelling in the retina (cystoid macular oedema) from a variety of conditions such as diabetes and retinal vein occlusion. These scans show a swollen retina which has been treated with return of vision (top to bottom with treatment).



Tel: 0207 099 0975 Fax: 0207 099 0974 www.retinsurgery.co.uk Email: info.retinasurgery@gmail.com Postal Address: 78 York Street, London W1H 1DP